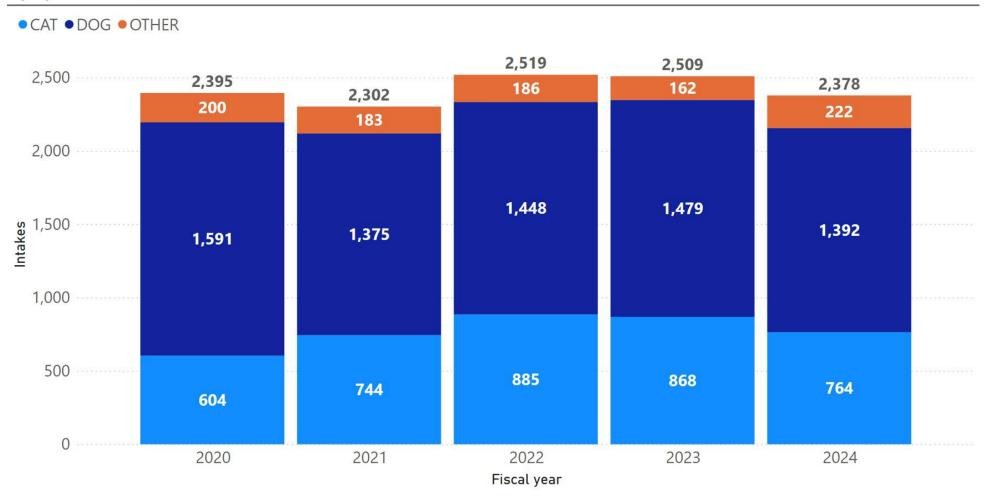


All Animals Impounded, Qtr 3



All Animals Impounded - Quarter 3

By Species - Fiscal Year



Animal Intake Types



All Animals Impounded - Quarter 3

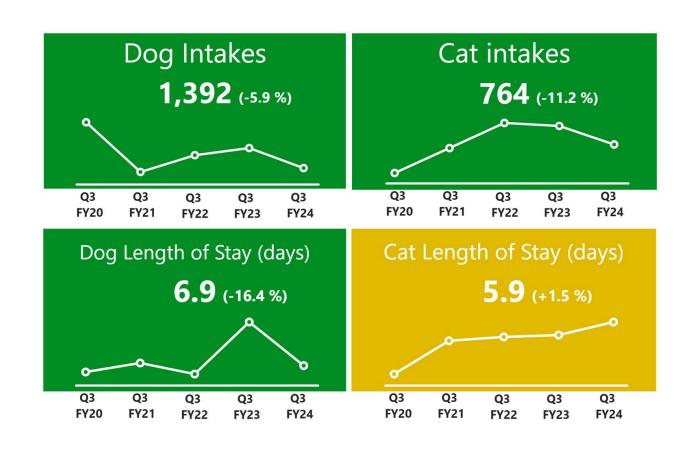
By intake type - Fiscal Year

Fiscal year ▼	CAT	DOG	OTHER	Total
2024	764	1,392	222	2,378
2023	868	1,479	162	2,509
2022	885	1,448	186	2,519
2021	744	1,375	183	2,302
2020	604	1,591	200	2,395

Animal Reunifications in Field



Average Length of Stay Per Species



All Animal Outcomes



All Animal Outcomes - Quarter 3

By Outcome Type - Fiscal Year

Outcome Type		Animal Outcomes (Prior Year)		Trend (Last 5 years)
EUTHANIZED	82	69	+18.8 %	\ <u>\</u>
OTHER	2			
REUNITED	901	801	+12.5 %	
TRANSFER	1,010	1326	-23.8 %	
VET EUTH	18	23	-21.7 %	

Other outcomes may include: Wildlife relocated, Animals lost while in our care, and CARES animals that were transported and returned to their owner as part of the CARES program.

Chart includes all animal intakes including: Cats, Dogs, Wildlife, Livestock, small animals, reptiles, fish etc.

Animal Transfers to Rescue Partners



Animals transferred - Q3 Fiscal Year 2024

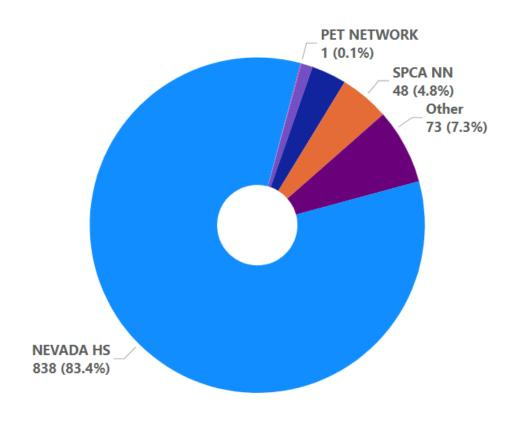
Out of all animals transferred

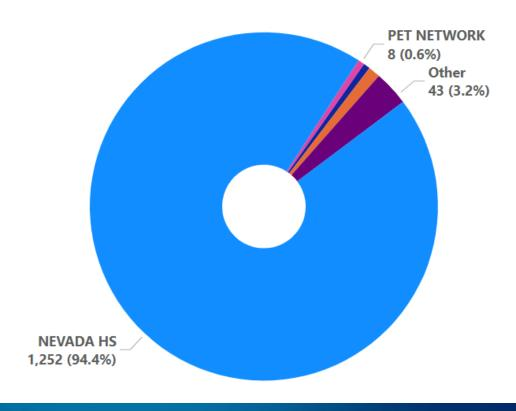
Animals transferred - Q3 Fiscal Year 2023

Out of all animals transferred









Euthanasia Reasons



All Animal Outcomes - Quarter 3

Euthanasias - Fiscal Year

Euth Outcomes	2024	2023	
□ CAT			
□ EUTHANIZED			
MED SEVERE	24	5	
MEDICAL	3	3	
OWNER REQ		1	
Total	27	9	

All Animal Outcomes - Quarter 3

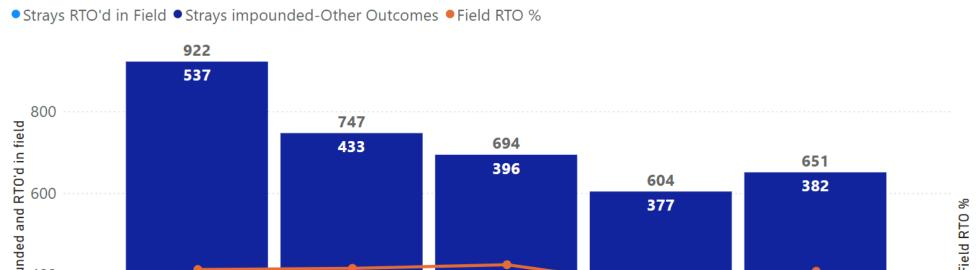
Euthanasias - Fiscal Year

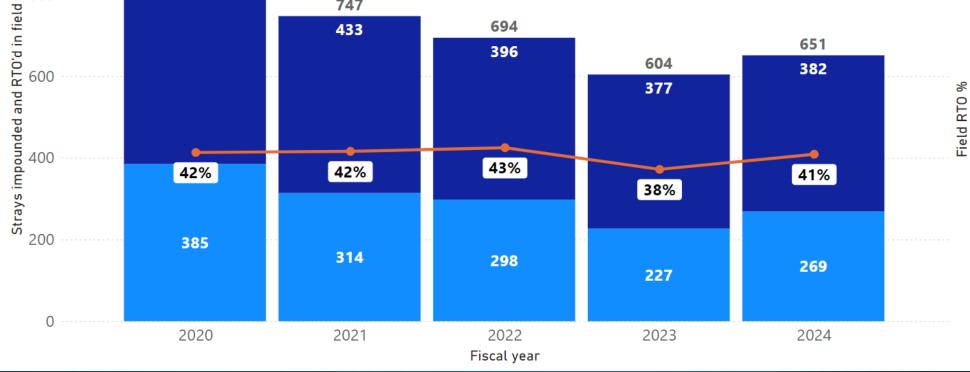
Animal Reunifications in Field



All Animals RTO'd in Field - Quarter 3

Field RTO Outcomes - Fiscal year



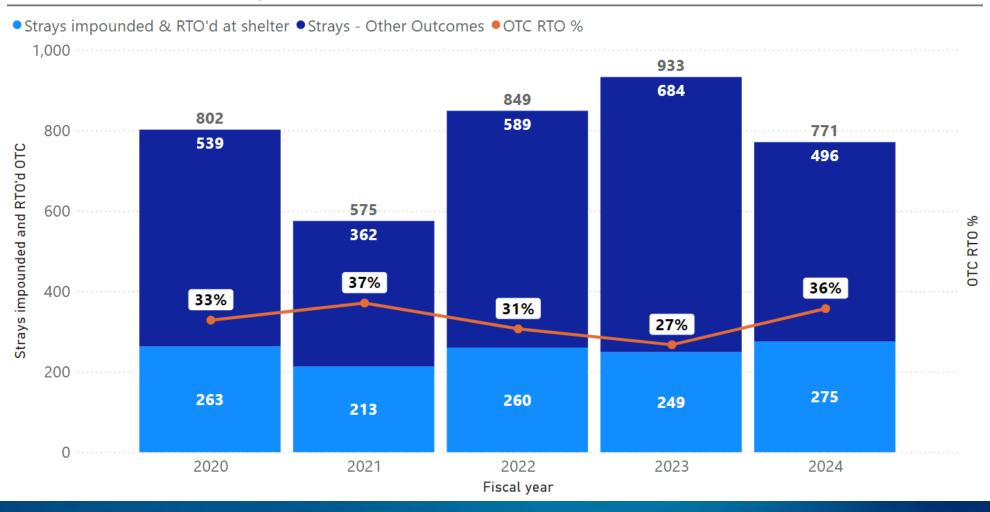


Animal Reunifications in Shelter



All Animals impounded and RTO'd at shelter - Quarter 3

Shelter RTO Outcomes - Fiscal year

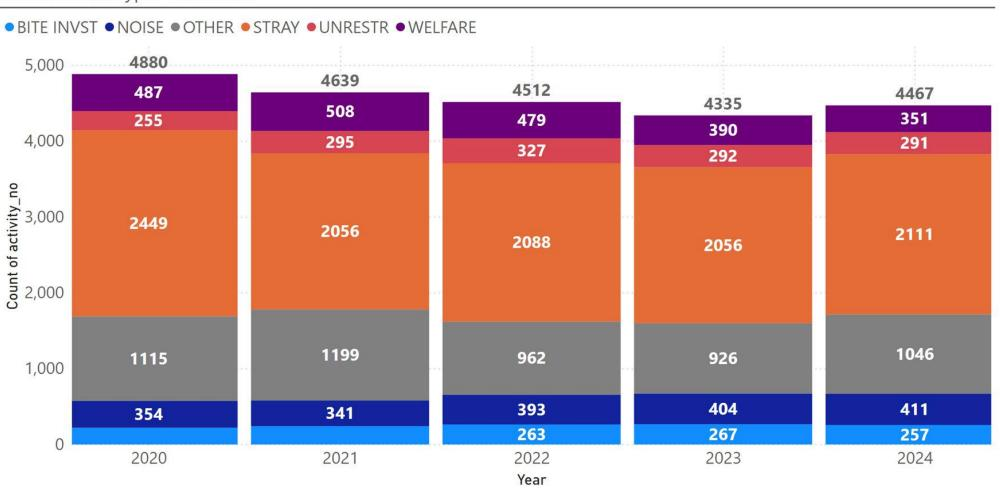


All Field Service Calls



All Activity Call Types - Quarter 3

Count of Call Type - Fiscal Year

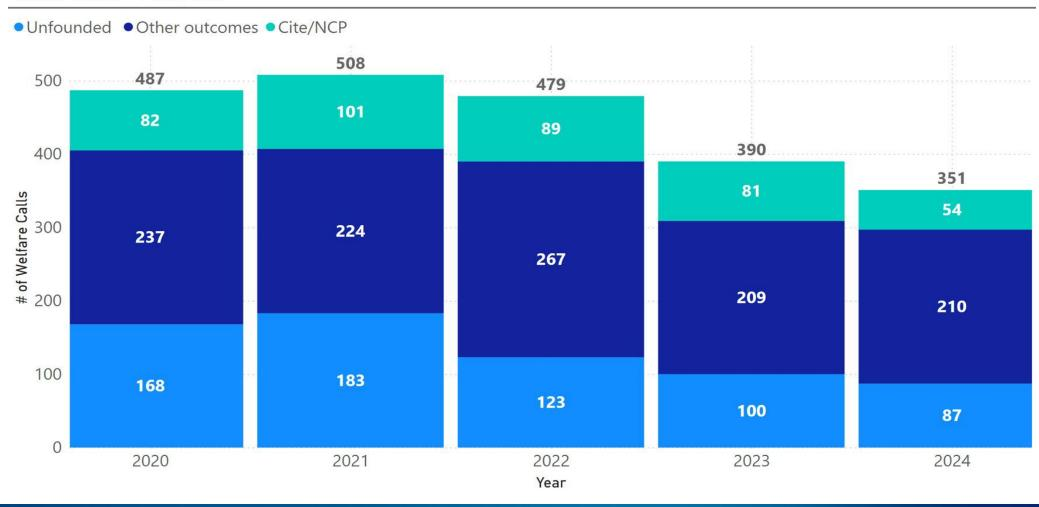


Animal Welfare Calls & Outcomes Calls



All Welfare Activity Results - Quarter 3

Result Count - Fiscal Year





Outreach Q3 FY 2024

Jan 1, 2024 - Mar 31, 2024



Events

8



CARES Support

85



Pet food

Seniors Pets 234 417



Vaccinations

1,765

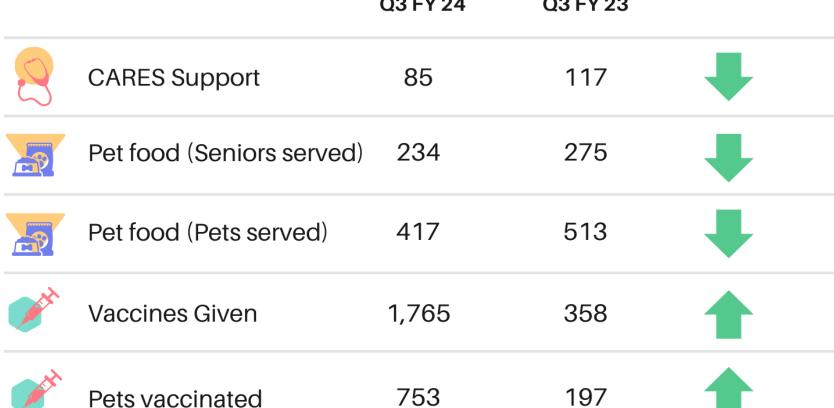


Outreach Q3 FY 2024

Jan 1, 2024 - Mar 31, 2024

Q3 FY 24

Q3 FY 23



4/22/2024

Pets vaccinated



Event Details

Clinics

Vaccination clinics (5)

- 753 pets served
- 515 rabies vaccines administered
- 478 microchips implanted or registered
- 1 Free senior clinic
 - o 135 seniors served
 - 185 pets served



- 234 Unique seniors served
 417 Unique pets fed
 37% homebound seniors















Posts 91

Reactions 29,005



































Next Quarter











Thank You!

Next Meeting July 26, 2024, 9 AM

REGIONAL ANIMAL SERVICES